Organize ideas, structure narrative

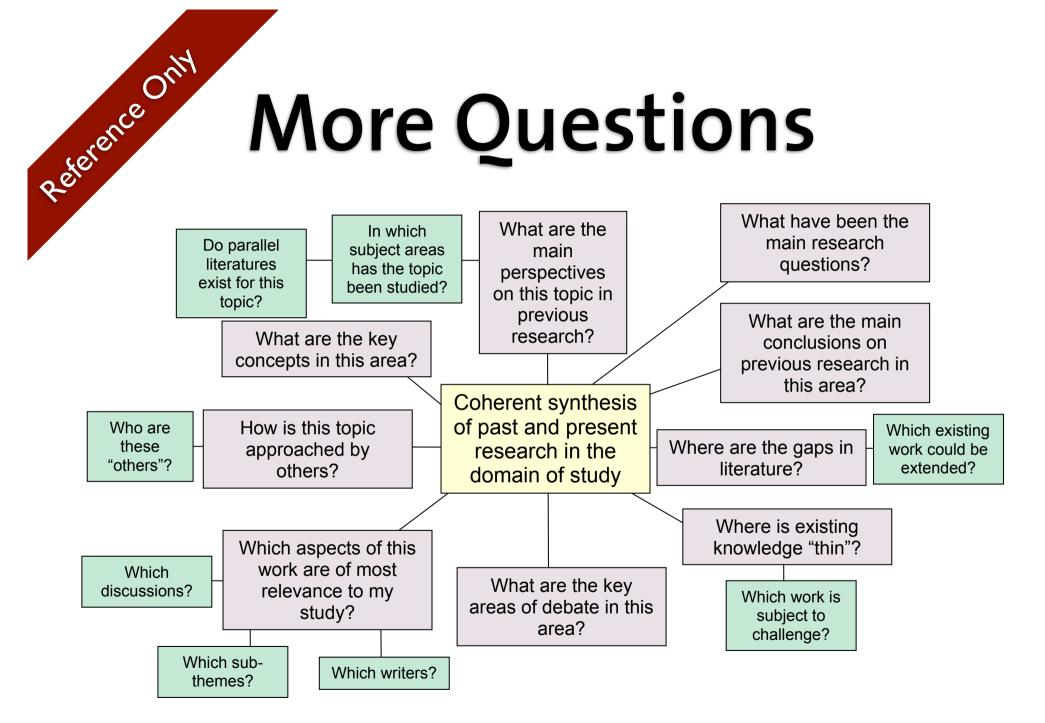
Key Questions

- What is the hypothesis/problem/question?
- Why is it interesting?
- What answers are provided by current literature? How did they do it? Implications?
- Which particular studies are particularly interesting and why?
- What is unsatisfactory about current literature? What remains unanswered?

Distill the answers into your synthesis

In other words:

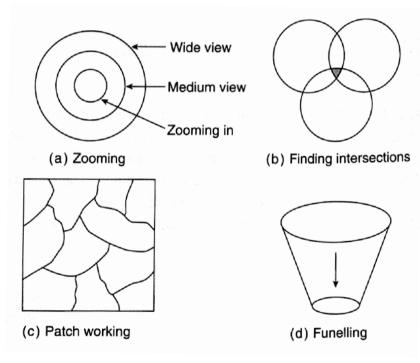
What is your point?



Typical structures

- Chronological
- Conceptual (e.g. pro/contra)
- Experimental/ Methodological
- Centered on Implications

But: remember your point!



Ridley, "The Literature Review", 2008

Examples

Write first draft

Know your reader

- What can the reader be assumed to know?
 - Read the journal editorial policy
 - Read similar articles published there
 - Err on side of caution, but avoid condescending or educational tone
- For this course, assume that your reader is a colleague (e.g. comp. biology master)
 - But keep a formal tone

The Title

- Signals the field and scope
- Includes your main point
- Arouses interest of the readers

The Abstract

- Introduces field in 1-2 sentence(s)
- Motivates your review
- Announces important points
 (reformulates subheadings and main point)
- Includes relevant keywords (for indexing)

The Introduction

- Set the context from general to specific
 - Show that the research area is important/interesting/relevant.
- Establish a niche
 - Show need for your work (the review)
- Occupy the niche
 - Announce your main point
 - Indicate structure of article

The Main Body

- Use subheadings for each section
 - One sentence summary/conclusion
 - Helps non-linear reading
- If appropriate, use a figures and/or tables
 - Review figs are often schema/cartoons
 - Use caption to make them self-descriptive

The Conclusion

- Specific → general
 - Minisummary
 - Broader implications, future directions

Drafting: outline

Introduction

Identity of research:

This report will discuss using solid particles as the heat transfer medium in a solar central receiver. Requirements for such a heat transfer medium include

- Heat transfer medium must withstand temperatures up to 800°C
- (2) Convective losses from medium must not be too high (define "too high")
- (3) What else?

Reasons that research is important:

- Diversifies solar energy applications by obtaining higher temperatures than those obtainable from current designs
- (2) Allows for high-temperature experiments and modeling Background material (heat transfer media):
 - Water/steam. Advantages: utilities familiar with; test data available. Disadvantages: not efficient enough; difficult to control in two-phase flow.
 - (2) Molten Salt. Advantages: relatively high heat capacity; high storage capacity; single-phase fluid. Disadvantages: freezing in pipes; corrosive nature.


Michael Alley, "The Craft of Scientific Writing", 1996, page 240

Drafting (con't)

- Keep in mind that every claim needs to be backed by some evidence (in reviews, typically a reference)
 - Either report the findings only
 - or paraphrase their approach and findings
 - or use quotations (do not distort context)
- Best way to start writing is to start writing

Beware of Plagiarism!

- If you include exact wording, use quotation marks and reference
- If you paraphrase, use a reference only



(Full text linked from course homepage)

Tages Anzeiger

SONNTAG, 20. FEBRUAR 2011 | LETZTES UPDATE: 09:47 UHR



«Outdoor»: Der Sportmarkt ignoriert Menschen ab 50. Schön blöd.



«Sweet Home on Sunday»: Ideen, Tipps, Rezepte - wir machen Frühlingslaune.



«Mamablog»: Ein Märchen von der guten Fee und den achtlosen Menschen.

ZÜRICH

SCHWEIZ

AUSLAND

WIRTSCHAFT

BÖRSE

SPORT

KULTUR PANORAMA

LEBEN

AUTO

DIGITAL WISSEN

MEHR -

Kantone starten Technologie-Offensive gegen Plagiate



chainston - - . IL



Der Plagiatsvorwurf an Guttenberg bringt Schweizer Bildungsinstitutionen rum Handeln: Zehn Kantone ergreifen konkrete Massnahmen gegen Schummelschüler - mit Hilfe von modernster Technik, Mehr...

Wetter ▶

Heute in Zürich



Meistgelesen

Mehr...

- 1 «Wer nichts tut, macht mit»
- 2 Sportkommentator Hans Jucker ist tot
- 3 USA sehen Liechtenstein als Vorbild und die Schweiz als Sorgenkind
- 4 Ghadhafi setzt auf Zensur und Scharfschützen
- 5 Operation Lampedusa: Die Schweiz hilft mit

24-Stunden Ticker

Demokratie im Vormarsch



Proteste und Demonstrationen überall: Alle News und Hintergründe zur Lage in Nordafrika, Arabien und Iran.

Das Ende der Potentaten?

Advertisement



500 Visitenkarten

Mit Glanzeffekt für CHF 18 .- , Versandkosten nur CHF 5.25 Jetzt bestellen



Hausratversicherung

Hausrat zum Neuwert versichern und CONTRACTOR SECTION

Edit and revise

Improve Flow

- Start each paragraph with a topic sentence
 It signals paragraph content to the reader
- Improve cohesion
 Connect sentences through conjunctions, parallel structures, repeated keywords, pronouns, "old-new" pattern, etc.
- Remove unneeded/redundant words

Final checks

- Spelling: use automated spell-checker (e.g. ispell) and proofread your text carefully.
- Verify one more time
 - that references are accurate and complete
 - that each claim backed by citation
 - that your narrative is coherent
 - that the article meets editorial policy (in particular length requirements)
- Ask a colleague for feedback on draft (thank for his/her help in Acknowledgement section)

Resources

Diana Ridley, "The Literature Review", 2008

Rowena Murray "Writing for Academic Journals", 2004

Cargill and O'Connor, "Writing Scientific Research Articles: Strategy and Steps", 2009

Scott Montgomery, "The Chicago Guide to Communicating Science", 2002

Michael Alley, "The Craft of Scientific Writing", 1996



Reference shelf @ETH main library